



The **CINE PRO** is a large dimension electrical screen available from 8 mt. till 12 mt. of width. Cine Pro is the best choice for cinemas, theatres and auditoriums, where there is the need to join a projection with the alternative to play a performance on the stage.

TECHNICAL SPECIFICATIONS

- Electric **BOTTOM ROLLER** screen that assures perfect flatness
- Safer descent of the roller thanks to the steel cables and additional new **SAFETY MECHANISM** which stops motor in case an obstacle is hit during rolling down
- Screen housing standard in BLACK colour RAL 9005 optional available in white colour (papyrus RAL 9018)
- Available in **bespoke sizes** optional black side borders and black top drop
- Equipped with a **SAFETY SYSTEM** that prevents dropping down of the bottom roller in case of failure
- Nr. 5 new ceiling mounting brackets for an easier fixing (included)
- Truss mounting brackets (optional)











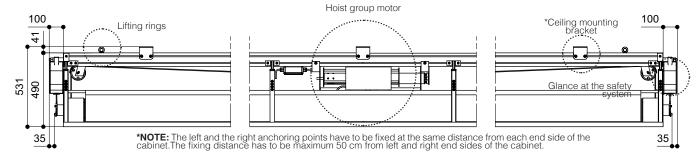


INCLUDED

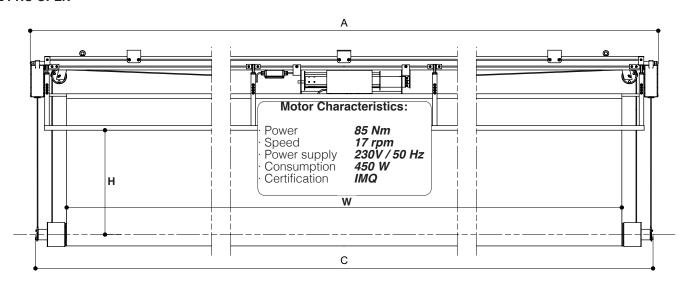
OPTIONAL pag 62-63

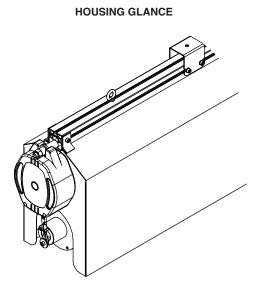


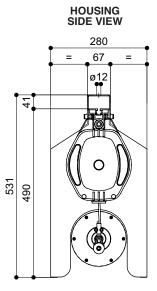
CINE PRO CLOSED

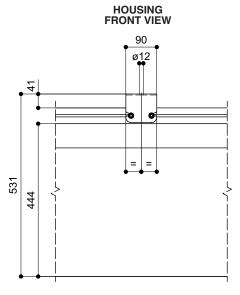


CINE PRO OPEN









DIMENSIONS measures in cm						
Viewing area (WxH)	Overall dimensions A - C	Approx. net weight (Kg)	Approx. gross weight (Kg)	Rolling down/up time (sec)		
800 x 450	858 - 851	227	491	59		
900 x 500	958 - 951	249	554	65		
1000 x 550	1058 - 1051	270	614	71		
1100 x 600	1158 - 1151	292	680	78		
1200 x 650	1258 - 1251	314	746	85		

PROJECTION CLOTHS				
Front projection surfaces	Gain	Rear projection surfaces	Gain	
White*	1.2	Rear Plus*	1.1	
Microholes*	1.0	Front Rear*	0.9	

*Weldings on the projection surface

Warranty: 5 years on the motor - 24 months on the other components



The measures in the drawings are expressed in millimetres.

